

 $C \in$



For use in:
Oil and GAS E&P Equipment
Industrial and Mobile Hydraulics
Off-road and construction vehicles

MHP-7 Series LVIT Linear Position Sensor

NO MAGNET REQUIRED!

More Sensor for Less

The MHP-7 Series LVIT (Linear Variable Inductance Transducer) Position Sensors from Alliance Sensors Group were designed to be installed into the rear endcap of hydraulic cylinders having a female o-ring port. Their 1-inch hex aluminum or stainless steel housings are ideal for operation up to 5000 psig (350 bar) in high pressure mobile hydraulic systems, factory automation machinery, or oil and gas exploration equipment.

The MHP-7 series sensors are based on a proprietary contactless sensing technology with a good stroke-to-length ratio. They employ a 7 mm diameter sealed inductive probe inserted into a gun-drilled hole in the cylinder rod to measure its position rather than using a ring magnet or potentiometer's contact spool. They are offered in full scale ranges from 25 to 600 mm (1 to 24 inches), with a wide variety of analog I/Os, and either connector or cable terminations. The MHP-7 is also offeref with ASG's proprietary SenSet™ feature whereby a sensor's analog output can be easily adjusted in the field after installation to match the rang of motion of the cylinder rod.

Additional information can be found at www.alliancesensors.com

Features:

- LVIT Technology™ (Linear Variable Inductance Transducer)
- Senses cylinder rod... NO MAGENT REQUIRED
- 1-inch hex aluminum or stainless steel housing
- Easily adapts to existing cylinder designs
- Contactless sensing for long sensor life
- Proprietary SenSet™ for field adjustable range scaling

Specifications:

Analog I/Os 0-5 V or 0.5-4.5 V output with 8-30 V input, 35 mA max.

0-10 V output with 12-30 V input, 35 mA max.

4-20 mA (3-wire) output with 18-30 V input, 60 mA max (75 C max).

Measuring Ranges 0-25 mm to 0-600 mm (1 to 24 inches) Full Scale (nominal)

Linearity Error <± 0.15% of FSO typical, ± 0.25% of FSO max

Resolution 0.025% of FSO Update Rate 300 Hz nominal

Operating Temperature -20 to 85 C (-40 to 105 C extended temperature range)

Temperature Coefficient ≤0.015% of FS/deg C

Operating Pressure 5000 psig (350 bar) max operating, 7500 psig (520 bar) proof

Vibration 5-20 Hz, 0.5 inch p-p; 20-2000 Hz, 4.2 g p-p

Shock 1000 g, 11 msec Terminations IEC IP-67

Humidity 95% RH, non-condensing

ALLIANCE SENSORS GROUP

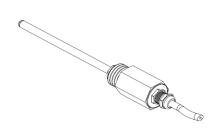
A DIVISION OF H.G. SCHAEVITZ LLC

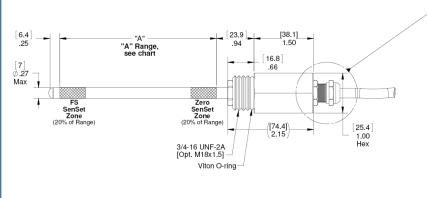
MHP-7 Series

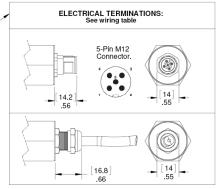


Unit Length Table			Unit Length Table			
Nominal Range	ominal Dim. "A" lange In. [mm]		Nominal Range	Dim. "A" In. [mm]		
25 mm	1.0 [25.4]		300 mm	12.0 [304.8]		
50 mm	2.0 [50.8]		350mm	14.0 [355.6]		
75 mm	3.0 [76.2]		400 mm	16.0 [406.4]		
100 mm	4.0 [101.6]		450 mm	18.0 [457.2]		
125 mm	5.0]127.0]		500 mm	20.0]508.0]		
150 mm	6.0 [152.4]		600 mm	24.0 [609.6]		
200 mm	8.0 [203.2]		750 mm	30.0 [762.0]		
250 mm	10.0 [254.0]		900 mm	36.0 [914.4]		

Wiring Table						
I/O Function	Pin	Cable Color				
+ Power input	1	Red				
Ground	2	Black				
Voltage output	3	Green				
Current output	4	Green				
SenSet™	5	White				







Ordering Information:

Series	Output Type	Body Diameter	Range, Metric	Port Thread	Termination	Output	Housing Material	Bore Size (mm)	Bore Material
MHP	X-	XX-	XXX-	XX-	XX-	XX-	X-	XX-	XX-
	E- Voltage	7 - 7 mm	025-25	08 - 3/4-16	00 - 1-m cable	05 - 0.5-4.5 VDC	A- Aluminum	08 - 8 (25-100 ranges)	AL- Aluminum
	I- Current		(25 mm increments)	18 - M18	01 - 5-pin M12	06 - 4.5-0.5 VDC	S - 300 Series SS	95 - 9.5 (125-200 ranges)	AS- Alloy Steel
			250-600	22 - M22	03 - 5-pin mini 7/8	10 - 0-10 VDC		11 - 11 (225-600 ranges)	CS - Carbon Steel
			(50 mm increments)			11 - 10-0 VDC			SS - Stainless Steel
			600-900			20 - 4-20 mA			
			(150 mm increments)			21 - 20-4 mA			
						50 - 0-5 V			
						51 - 5-0 V			

ALLIANCE SENSORS GROUP A DIVISION OF H.G. SCHAEVITZ LLC

Alliance Sensors Group 7300 Rt 130 N, Suite 22 Pennsauken, NJ 08110 USA Ph: 856-727-0250 www.alliancesensors.com info@alliancesensors.com